






Written Calculation Policy—Division




1. Lay out the dividend in Diennes on a place value chart as shown.

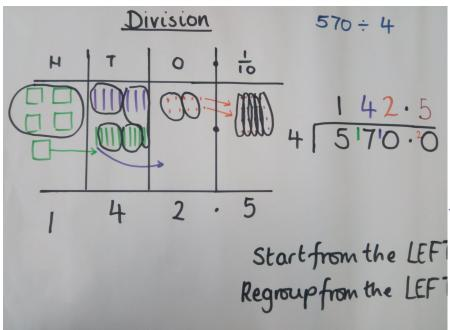


2. Starting at the hundreds, make groups of the divisor and regroup and remainders into the next column down. E.g. $500 \div 4 =$ 100 r 100 so regroup the 100 into 10 x 10.



 Repeat, using tenths/ hundredths counters if required.





Use the pictorial alongside the formal method to bridge children's understanding of how the formal method works.